

Miniature Gear-Driven Rotary Stage MPS-GR



Compact, Precise Rotary Motion

MPS50GR and MPS75GR stages provide reliable rotary positioning performance in a low-profile design and with a compact footprint. Ideal for use in both laboratory and manufacturing environments, MPS-GR stages integrate easily with optical process equipment as well as other products in the MPS family, including MPS-SL linear stages and MPS-SV lift stages.

Key Applications

MPS-GR stages are ideal for a variety of applications in laboratory, research and production environments, including:

- Optics positioning, alignment, and adjustment
- Inspection and metrology
- Laboratory research
- Precision rotary indexing
- Electronics manufacturing and assembly
- Laser microprocessing

KEY FEATURES:

- Provides REPEATABLE POSITIONING with worm-gear drive mechanism
- Includes DC SERVOMOTOR with integral square-wave encoder or stepper motor
- Equipped with LARGE APERTURE for optical path or cable routing
- Configurable with APERTURE LENS MOUNT
 & OPTICAL TABLE MOUNTING PLATE for convenient integration
- Mounts easily with other MPS-series stages for COMPACT MULTI-AXIS CONFIGURATIONS
- Available with optional VACUUM
 PREPARATION

MPS-GR SERIES SPECIFICATIONS

Mechanical Specifications		MPS50GR	MPS75GR
Travel		360° Continuous	
Accuracy-Calibrated ⁽¹⁾		80 arc sec	
Resolution (Minimum Incremental	DC Servomotor (-M1)	M1) 2 arc sec 1 arc sec	1 arc sec
Motion)	Stepper Motor (-M2)	2 arc sec	1 arc sec
Unidize etione I Demoste bilitar	DC Servomotor (-M1)	8 arc sec	6 arc sec
Unidirectional Repeatability	Stepper Motor (-M2)	20 arc sec	10 arc sec
Tilt Error Motion		40 ar	c sec
Worm Gear Ratio		80:1	100:1
	DC Servomotor (-M1)	23 deg/s	180 deg/s
Maximum Speed	Stepper Motor (-M2)	4.5 deg/s	100 deg/s
Aperture		20 mm	30 mm
Maximum Torque (Continuous)		0.4 N•m	0.6 N ∙m
	Axial	4 kg	12 kg
Load Capacity ⁽²⁾	Radial	1 kg	5 kg
	Moment	0.25 N•m	1.5 N •m
Rotor Inertia (Unloaded)		0.000031 kg•m²	0.000141 kg•m²
Stage Mass		0.8 kg	1.7 kg
Material		Anodized Alu	minum Body

Notes:

1. Requires -PL2 metrology option.

2. Payload specifications are single-axis system.

3. Excessive duty cycle may impact stage accuracy.

4. Performance of multi-axis systems is payload and workpoint dependent. Consult factory for multi-axis or non-standard applications.

Electrical Specifications	MPS50GR	MPS75GR
Drive System	DC Servomotor (-M1): DC Brush Servomotor with 14:1 Gearbox Stepper Motor (-M2): 24 VDC Bipolar Stepper Motor with 43:1 Gearbox	DC Servomotor (-M1): DC Brush Servomotor Stepper Motor (-M2): 24 VDC Bipolar Stepper Motor
Feedback	DC Servomotor (-M1): 512 lines/rev Rotary Encoder Stepper Motor (-M2): N/A	DC Servomotor (M1): 10,000 lines/rev Rotary Encoder Stepper Motor (-M2): N/A
Electronic Resolution	DC Servomotor (-M1): 0.565 arc sec (0.000157°) Stepper Motor (-M2): 0.785 arc sec (0.000218°) @ 480 steps/rev motor resolution	DC Servomotor (-M1): 0.324 arc sec (0.00009°) Stepper Motor (-M2): 0.324 arc sec (0.00009°) @ 40000 steps/rev motor resolution
Maximum Bus Voltage		tor (-M1) 48 VDC r (-M2): 48 VDC*
Home Marker	Optic	al Switch

* With Aerotech control system.

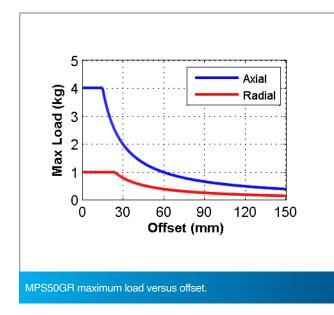


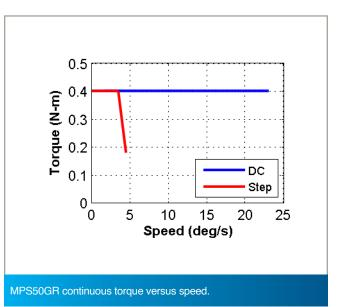
MPS50	GR MPS50GR miniature gear-driven rotary stage with 20 mm aperture			
MPS75	GR MPS75GR miniature gear-driven rotary stage with 30 mm aperture			
Vacuui	n Preparation (Optional)			
-HV	High vacuum preparation to 10 ⁻⁶ torr			
Motor	(Required)			
-M1	DC servomotor			
-M2	Stepper motor			
Mount	ng Plate (Optional)			
-MP	Optical table mounting plate			
Lens M	lount (Optional)			
-LMO	Aperture lens mount			
Metrol	ogy (Required)			
-PL0	No metrology performance plots			
-PL1	Metrology, uncalibrated with performance plots			
-PL2	Metrology, calibrated (HALAR) with performance plots			
Integra	tion (Required)			
incegie				
	ch offers both standard and custom integration services to help you get your system fully			
Aerote				
Aerote operati	ch offers both standard and custom integration services to help you get your system fully			
Aerote operati system	ch offers both standard and custom integration services to help you get your system fully onal as quickly as possible. The following standard integration options are available for this			
Aerote operati system custor	ch offers both standard and custom integration services to help you get your system fully onal as quickly as possible. The following standard integration options are available for this . Please consult Aerotech if you are unsure what level of integration is required, or if you desire			
Aerote operati system custor	ch offers both standard and custom integration services to help you get your system fully onal as quickly as possible. The following standard integration options are available for this . Please consult Aerotech if you are unsure what level of integration is required, or if you desire integration support with your system.			
Aerote operati system custor	ch offers both standard and custom integration services to help you get your system fully onal as quickly as possible. The following standard integration options are available for this . Please consult Aerotech if you are unsure what level of integration is required, or if you desire integration support with your system. Integration - Test as system			
Aerote operati system custor	ch offers both standard and custom integration services to help you get your system fully onal as quickly as possible. The following standard integration options are available for this . Please consult Aerotech if you are unsure what level of integration is required, or if you desire integration support with your system. Integration - Test as system Testing, integration, and documentation of a group of components as a complete system that will			
Aerote operati system	 ch offers both standard and custom integration services to help you get your system fully onal as quickly as possible. The following standard integration options are available for this Please consult Aerotech if you are unsure what level of integration is required, or if you desire integration support with your system. Integration - Test as system Testing, integration, and documentation of a group of components as a complete system that will be used together (ex: drive, controller, and stage). This includes parameter file generation, system tuning, and documentation of the system configuration. Integration - Test as components 			
Aerote operati system custom -TAS	 ch offers both standard and custom integration services to help you get your system fully onal as quickly as possible. The following standard integration options are available for this Please consult Aerotech if you are unsure what level of integration is required, or if you desire integration support with your system. Integration - Test as system Testing, integration, and documentation of a group of components as a complete system that will be used together (ex: drive, controller, and stage). This includes parameter file generation, system tuning, and documentation of the system configuration. Integration - Test as components Testing and integration of individual items as discrete components that ship together. This is 			
Aerote operati system sustom TAS	 ch offers both standard and custom integration services to help you get your system fully onal as quickly as possible. The following standard integration options are available for this Please consult Aerotech if you are unsure what level of integration is required, or if you desire integration support with your system. Integration - Test as system Testing, integration, and documentation of a group of components as a complete system that will be used together (ex: drive, controller, and stage). This includes parameter file generation, system tuning, and documentation of the system configuration. Integration - Test as components 			

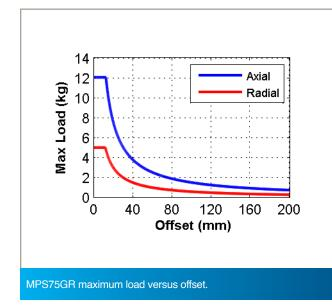
components may or may not be part of a larger system.

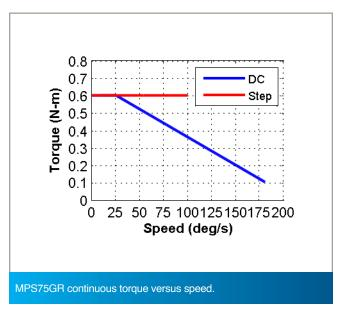


MPS-GR SERIES SPECIFICATIONS







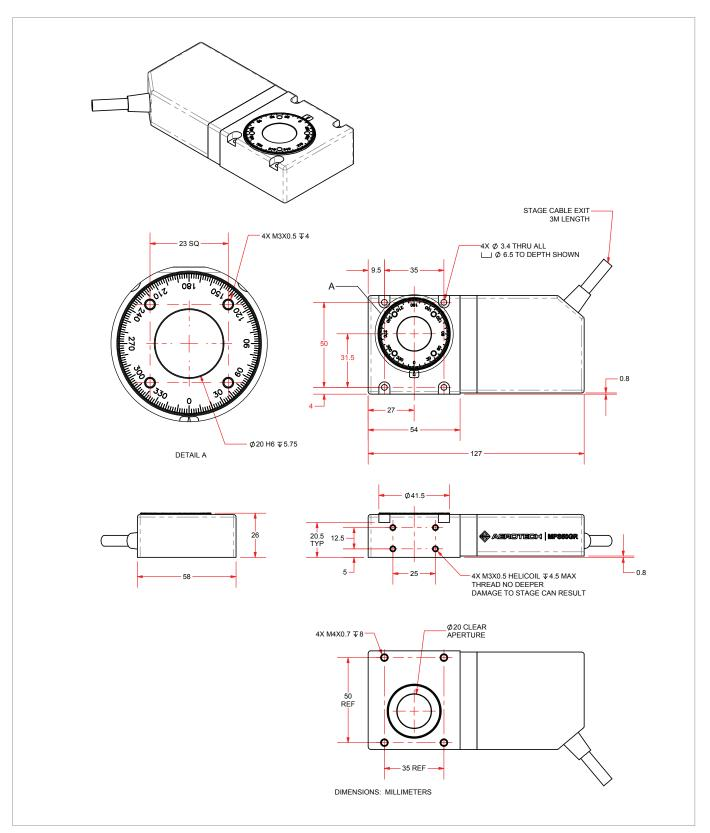




The MPS-GR series includes a graduated tabletop.

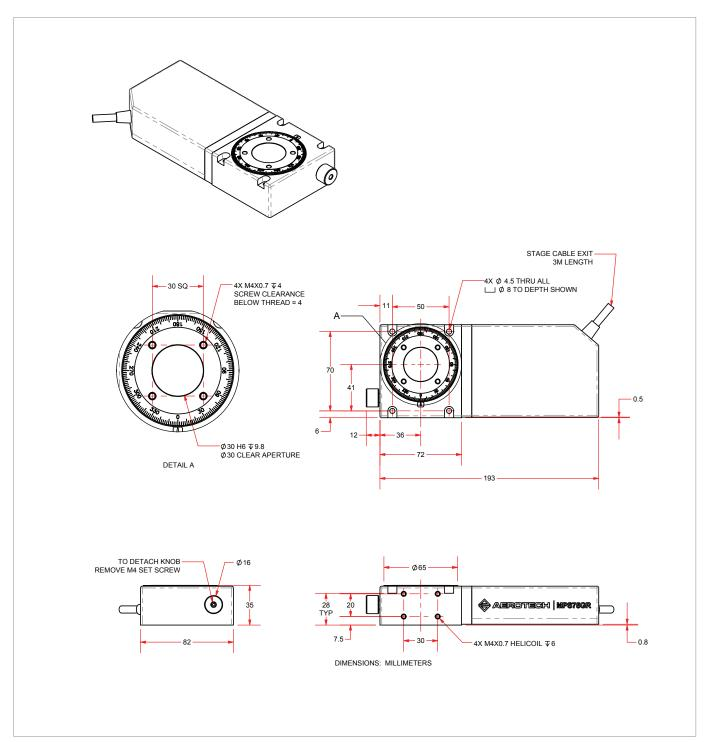








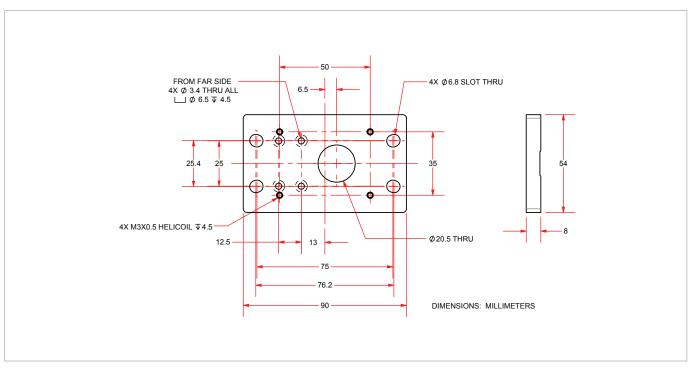




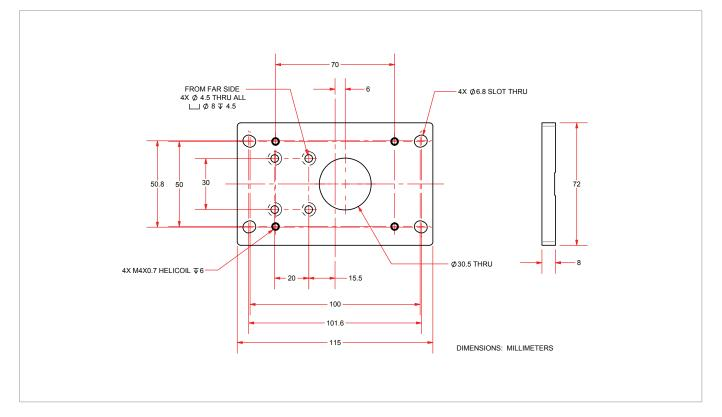


aerotech.com



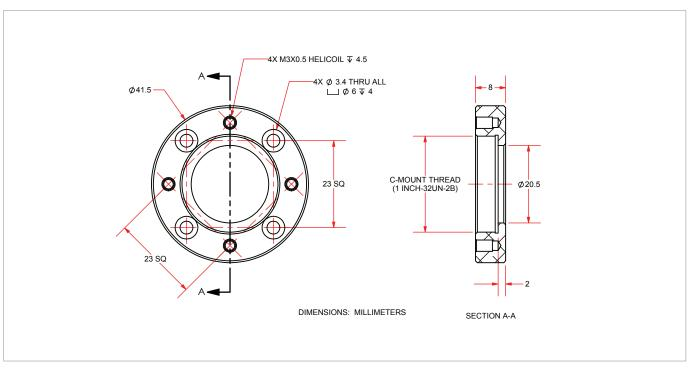


MPS75GR MOUNTING PLATE

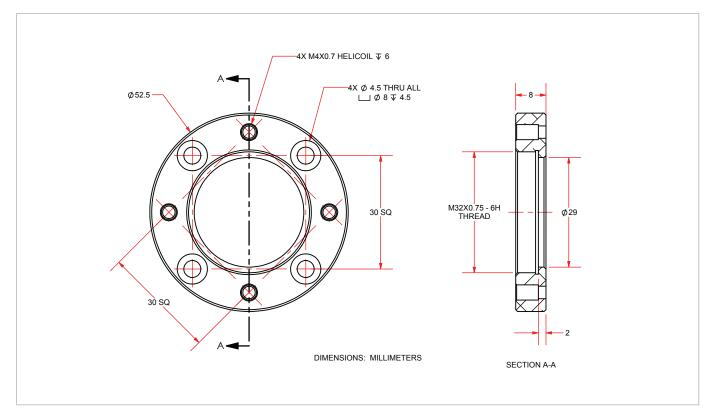




MPS50GR-LMO



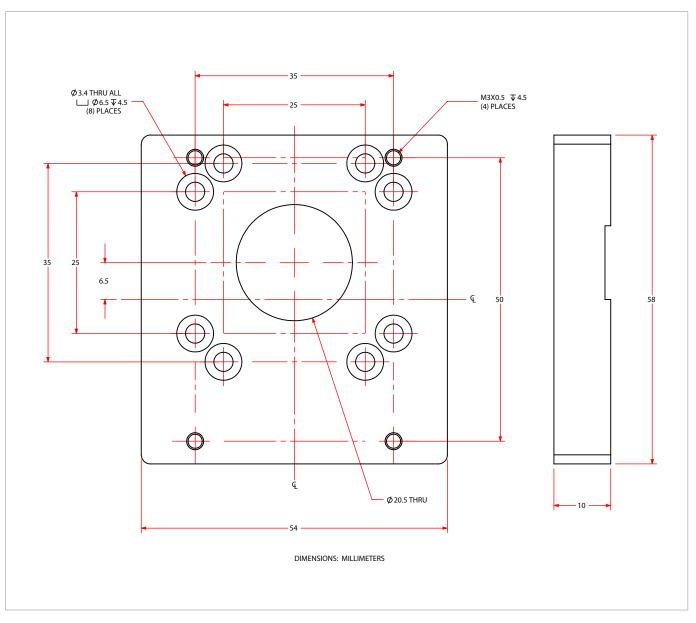
MPS75GR-LMO





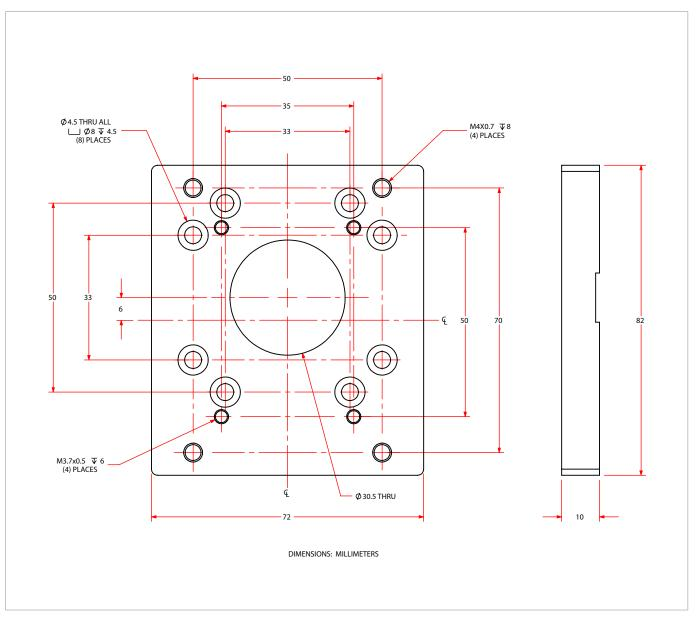
aerotech.com

AP1-MPS





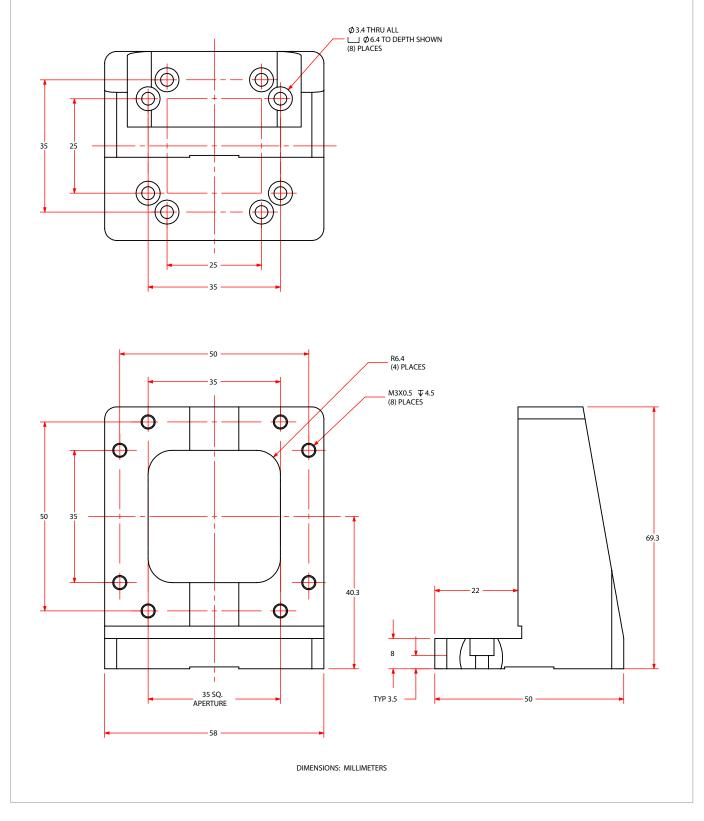
AP2-MPS







HDZ-MPS50GR





HDZ-MPS75GR

