Drive-Based Motion Controller Automation1 iXC4e

Motion. Control. Together.

The iXC4e enhanced PWM servo drive with motion controller is the right choice for your precision machine or system. It includes the Automation1 iSMC motion controller, which contains technology once reserved for high-end PC-based architectures. That means it can run your entire machine's control, act as a servo drive for a single axis and control up to 11 added axes of motion over the fiber-optic HyperWire motion bus. Other automation devices can connect to the iXC4e via EtherCAT, Modbus TCP/IP or a TCP Socket interface. Combining all of this technology on a single hardware device lowers machine costs, reduces machine size and increases reliability.

The iSMC, which runs on the iXC4e, is programmable in AeroScript from the Automation1 Studio application and several available APIs.

Automation1

The iXC4e is a part of the user-friendly Automation1 motion control platform, which includes the following:

- Development Software
- Controls
- Motor Drives
- Fiber-Optic HyperWire[®] Communication Bus



KEY FEATURES:

- Unlock the full MOTION CONTROL power of our Automation1-iSMC intelligent softwarebased motion controller
- Features COMPLETE CONFIGURATION & PERFORMANCE capability of XC4e servo motor drive
- CONNECT TO THE CONTROLLER using EtherCAT, Modbus or a Socket interface.
- Enjoy up to 12 AXES OF CONTROL by connecting more Automation1 drives over the HyperWire fiber-optic bus
- EXPAND YOUR I/O by adding expansion board to the iXC4e or other connected drives

AUTOMATION1 iXC4e DEVICE SPECIFICATIONS

SPECIFICATION	DESCRIPTION
Motion Controller ⁽¹⁾	Aerotech's Automation 1-iSMC Intelligent Software-Based Motion Controller (version 2.00 and above)
Motor Style	Brush, brushless, voice coil, stepper ⁽²⁾
Motor Supply	Single-phase 0-240 VAC; 50/60 Hz
Control Supply	100-240 VAC; 50/60 Hz
Bus Voltage ⁽³⁾	0-340 VDC
Peak Output Current (1 sec) ⁽⁴⁾	10 A _{pk} 20 A _{pk} 30 A _{pk}
Continuous Output Current ⁽⁴⁾	5 A _{pk} 10 A _{pk} 10 A _{pk}
Position Synchronized Output (PSO)	Standard: One-axis PSO (includes one-axis Part-Speed PSO)
	Optional: Two-axis PSO (includes two-axis Part-Speed PSO) Three-axis PSO (includes three-axis Part-Speed PSO) Two-axis Part-Speed PSO only Three-axis Part-Speed PSO only
25-Pin Motor Feedback Connector	High-speed differential inputs (encoder sin, cos and marker) CW and CCW limits Hall effect sensor inputs (A, B, and C) Analog motor temperature input (accepts digital) Brake output
26-Pin Auxiliary Feedback Connector	High-speed differential inputs (encoder sin, cos and marker)* 4x optically isolated digital inputs 4x optically isolated digital outputs 1x 16-bit differential ±10 V analog input 1x 16-bit single-ended ±10 V analog output 2x optically isolated high-speed inputs *This channel is bidirectional and can be used to echo out encoder signal
Multiplier Options	MX0 Option: Primary Encoder: 40 million counts-per-second square-wave input Auxiliary Encoder: 40 million counts-per-second square-wave input MX2 Option: Primary Encoder: 2 MHz / 450 kHz (bandwidth selectable) sine-wave input, encoder multiplier up to 65,536 Auxiliary Encoder: 40 million counts per second square-wave input MX3 Option: Primary Encoder: 2 MHz / 450 kHz (bandwidth selectable) sine-wave input MX3 Option: Primary Encoder: 2 MHz / 450 kHz (bandwidth selectable) sine-wave input, encoder multiplier up to 65,536 Auxiliary Encoder: 450 kHz (bandwidth selectable) sine-wave input, encoder multiplier up to 65,536 Auxiliary Encoder: 450 kHz sine-wave input, encoder multiplier up to x16,384* *Encoders multiplied with this input cannot be echoed out.

chart continued on next page



AUTOMATION1 iXC4e DEVICE SPECIFICATIONS

SPECIFICATION	DESCRIPTION
I/O Expansion Board (-EB1)	1x additional PSO connection point 1x PSO synchronization input 16x digital inputs, optically isolated 16x digital outputs, optically isolated 3x analog inputs, 16-bit, differential, ±10 V 3x analog outputs, 16-bit, single-ended, ±10 V
Drive Array Memory	16,777,216 32-bit elements (67 MB)
High-Speed Data Capture	Yes (50 ns latency)
Safe Torque Off (STO)	Yes, SIL3/PLe/Cat 4
HyperWire Connections	1x HyperWire small form-factor pluggable (SFP) ports
Automatic Brake Control	Standard; 24 V at 1 A
Absolute Encoder	Renishaw resolute BiSS; EnDat 2.1; and EnDat 2.2
Current Loop Update Rate	20 kHz
Servo Loop Update Rate	20 kHz
Power Amplifier Bandwidth	Selectable through software (85-95% efficiency)
Minimum Load Inductance	0.1 mH
Operating Temperature	0 to 40°C
Storage Temperature	-30 to 85°C
Weight	2.36 kg (5.20 lb)
Compliance	CE approved, NRTL safety certification, EU 2015/863 RoHS 3 directive

Note:

- 2. For stepper motors only, one-half of bus voltage is applied across the motor (e.g 80 VDC supply results in 40 VDC across stepper motor).
- 3. Output voltage depends on input voltage.
- 4. Peak value of the sine wave; rms current for AC motors is 0.707 * $A_{\rm pk}$



^{1.} See the <u>Automation1-iSMC</u> controller page for more information.

Controller Configuration

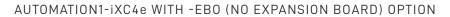
To configure and load the motion controller on the iXC4e drive, please configure and order an Automation1-iSMC intelligent controller with your iXC4e drive. The Automation1-iSMC configuration should include the iXC4e as the "hardware platform."

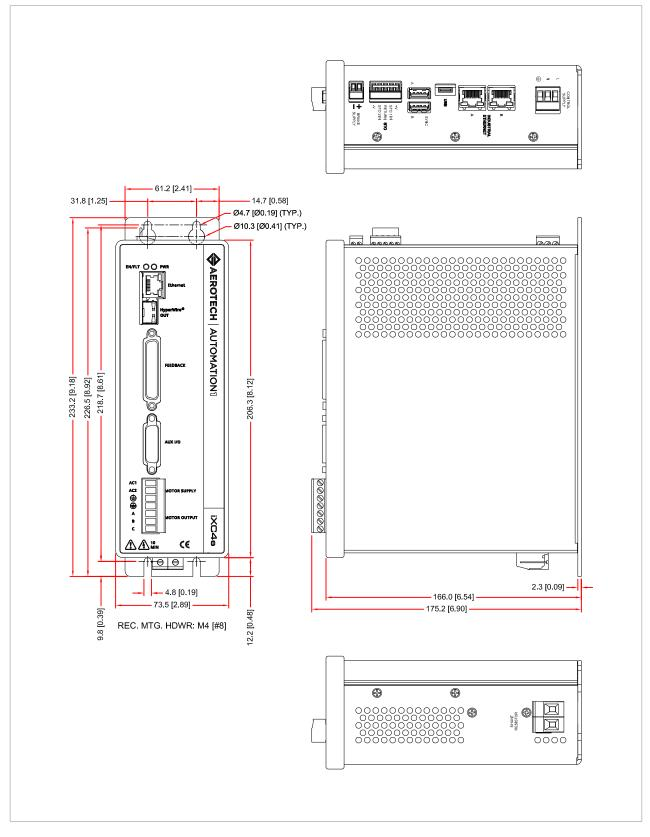
Automation1-iXC4e

Automation1-iXC4e Enhanced PWM Servo Drive with Motion Controller		
Peak Current	:	
-10	10 A peak, 5 A cont. current (default)	
-20	20 A peak, 10 A cont. current	
-30	30 A peak, 10 A cont. current	
Expansion Bo	pard	
-EB0	No expansion board (default)	
-EB1	IO expansion board	
Multiplier		
-MX0	No encoder multiplier (default)	
-MX2	2 MHz x65536 multiplier (primary), no multiplier (auxiliary)	
-MX3	2 MHz x65536 multiplier (primary), 450 kHz x16384 multiplier (auxiliary)	
PS0		
-PSO1	One-axis PSO (default)	
-PSO2	Two-axis PSO	
-PSO3	Three-axis PSO	
-PSO5	Two-axis Part-Speed PSO	
-PSO6	Three-axis Part-Speed PSO	
External Shu	nt	
-SX0	No 2-pin connector for external shunt (default)	
	2-pin connector for external shunt	



AUTOMATION1 iXC4e DIMENSIONS



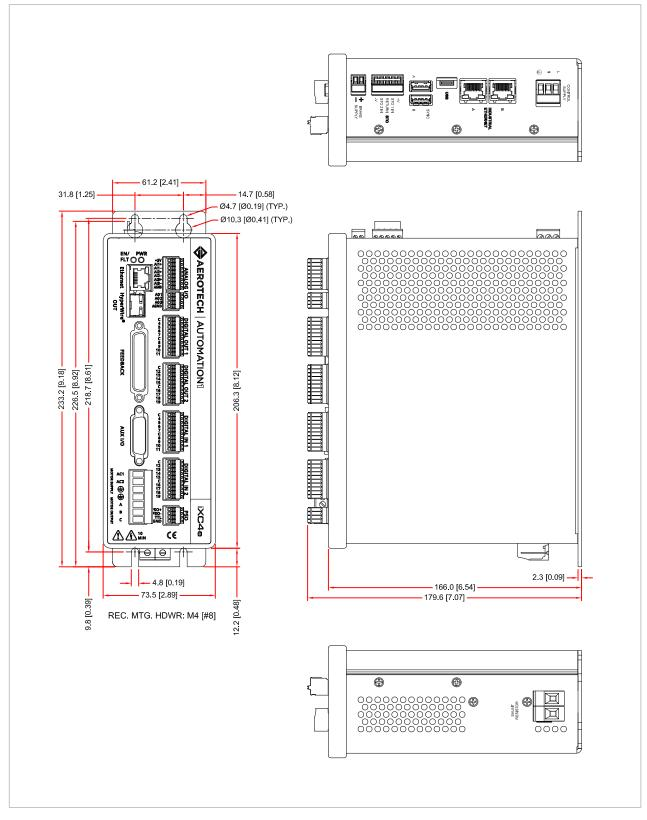




aerotech.com

AUTOMATION1 iXC4e DIMENSIONS







aerotech.com